# Accessibility Community of Practice (A11y CoP)

March 25, 2025



#### **Our Goals**

- A collaborative and inclusive forum to share insights, expertise and best practices.
- Monthly cadence of gatherings, presentations and online discussions promoting a culture of digital accessibility.
- A dedicated Teams channel to serve as a central hub for discussions & resource sharing.
- Share news and updates relating to Accessibility.



# **Digital Accessibility - Resources**

- https://it.nc.gov/resources/digital-accessibility
- Digital accessibility refers to the design and development of digital content, applications and services that are usable by all people, including those with disabilities. It ensures that websites, mobile apps, electronic documents and other digital tools are accessible to individuals who may use assistive technologies such as screen readers, magnifiers or alternative input devices.
- These resources are available to help all digital content creators in North Carolina state government comply with the DOJ ruling by **April 24, 2026**.



## **Accessibility Options for Microsoft Teams**

 Ashish Nathaniel will walk us through built-in accessibility features in Teams to enhance usability for all.





# A11y CoP Monthly Meeting

Ash Nathaniel - Enterprise Collaboration Services



## Agenda

- Accessibility tools for Microsoft Teams
- Resources



# **Type of Meetings**

**Private Meetings:** These are meetings that individual users schedule with specific people. They are not visible to others outside the invitees.

**Channel Meetings:** These meetings are scheduled within a specific channel in a team. They are visible to everyone in that channel, making it easy for team members to join and stay informed

**Meet Now Meetings:** This is a method of starting an unscheduled meeting instantly through a chat. It allows for quick, ad-hoc discussions.

**Webinars:** These are structured meetings designed for larger audiences where interaction is more controlled. They include features like registration, attendee reporting, and can support up to 1,000 interactive participants

**Town Halls:** These are large-scale meetings intended for company-wide announcements or events. They can support up to 10,000 participants, or even 20,000 with premium options

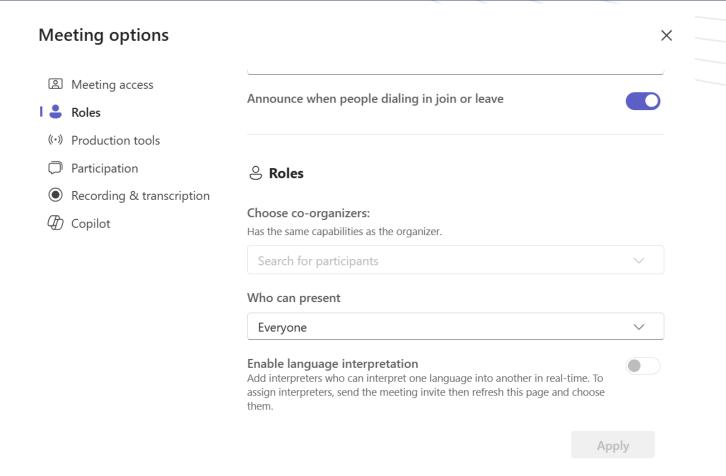


# **Understanding Teams Meeting Roles**

Organizer Role	Presenter Role	Attendee Role
Scheduling     Meetings	Content     Delivery	<ul> <li>Content</li> <li>Delivery</li> </ul>
Managing     Invites	<ul><li>Screen Sharing</li><li>Interactive</li></ul>	<ul><li>Screen Sharing</li><li>Interactive</li></ul>
Full control     of the     meeting     setting	Engagement	Engagement



# **Organizer Meeting Options -**



Meeting options in Microsoft Teams - Microsoft Support



# **Keyboard shortcuts for Microsoft Teams**

#### **Enhanced Navigation**

Keyboard shortcuts provide an efficient way for users to navigate Microsoft Teams without relying on a mouse.

#### **Quick Access to Features**

Using keyboard shortcuts allows users to quickly access important features and functions in Microsoft Teams, improving productivity.

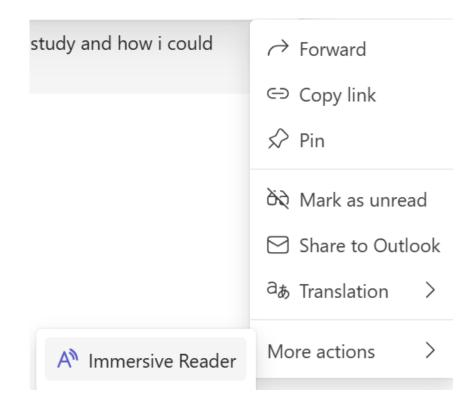
#### In Teams meetings

Use your keyboard or mouse to make the shared content in Teams meetings bigger or smaller, instead of using the buttons at the lower left of your meeting window.

Action	Windows	Mac
Zoom in	Alt + Shift + "+"	Option + Shift + "+"
Zoom out	Alt + Shift + "-"	Option + Shift + "+"
Reset zoom	Alt + Shift + "0"	Option + Shift + "0"



# **Immersive reader support for Microsoft Teams**



#### **Accessibility in Microsoft Teams**

Microsoft Teams provides essential accessibility features, enabling visually impaired users to interact with the platform seamlessly.

#### **Effective Navigation**

Immersive readers allow users to navigate the Microsoft Teams interface efficiently, enhancing their overall experience.

#### **User Experience Enhancement**

The integration of immersive readers in Microsoft Teams contributes to a smoother and more inclusive user experience for visually impaired individuals.



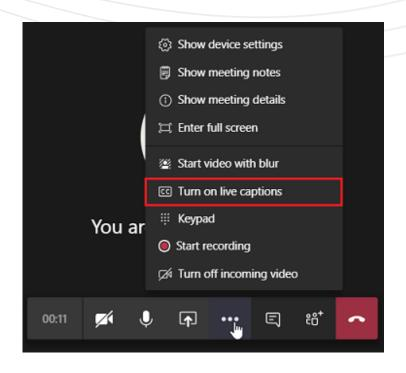
# **Live Captions and Transcripts**

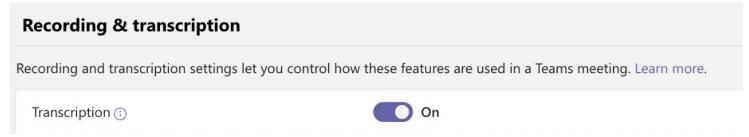
#### **Accessibility Enhancement**

Live captions significantly enhance accessibility for users who are deaf or hard of hearing, ensuring they can participate effectively in discussions.

#### **Real-Time Text Representation**

Providing real-time text representation allows participants to follow along without missing critical information during meetings.

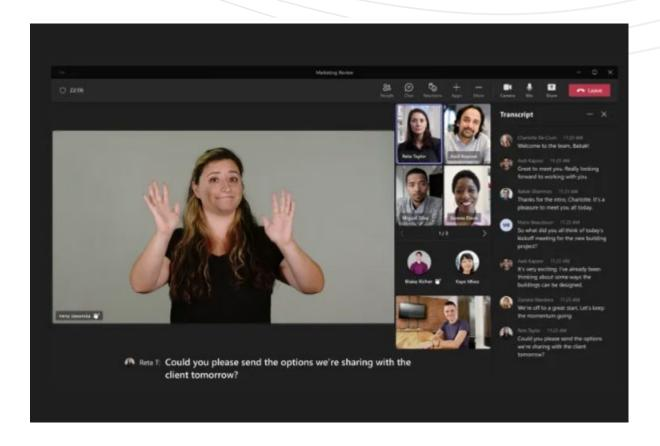






# Sign Language Support

Microsoft has a new dedicated sign language view for its Microsoft Teams video conferencing platform. The feature enables sign language users to select up to two other participants' videos to be fixed in a central location, allowing designated signers to be visible throughout the meeting.

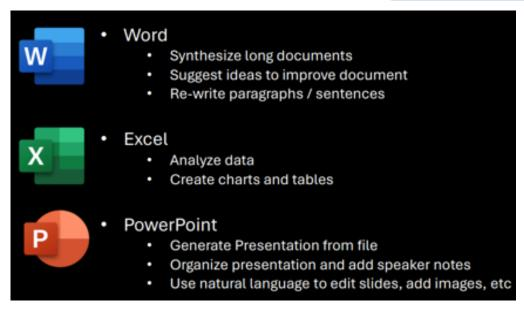


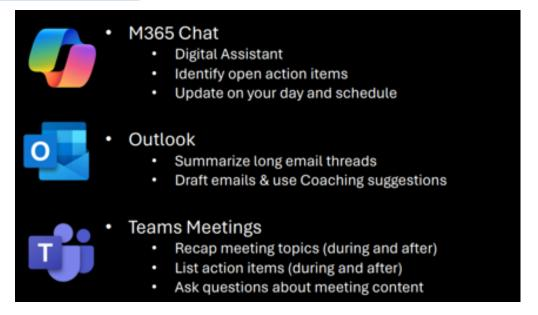


# M365 Copilot - Accessibility tools for Microsoft Copilot

Enable Al-powered assistance for tasks in Word, Excel, PowerPoint, Outlook, and Teams.







Enhance web browsing experience by providing Al-driven insights, content generation, summarization, and contextual assistance directly with the browser



#### Resources

Accessibility tools for Microsoft Teams - Microsoft Support

**Ability Summit Home** 

Accessibility tools for Microsoft Copilot - Microsoft Support

Creating Accessible Content: Writing for the Web

Accessibility Fundamentals Course Package Toolkit



# **Questions for Ash**



### **Practical PDF Remediation: Steps to Save You Time**

 Erin Bradford will share practical strategies to efficiently remediate PDFs while maintaining accessibility.





# Practical PDF Remediation

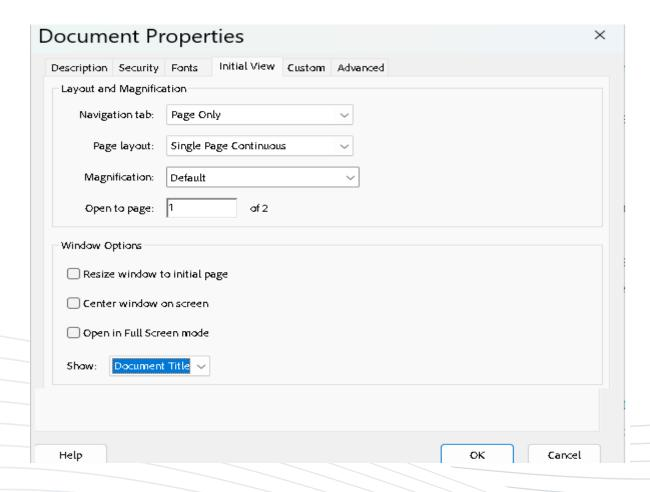
Steps to save you time





#### Set the document title

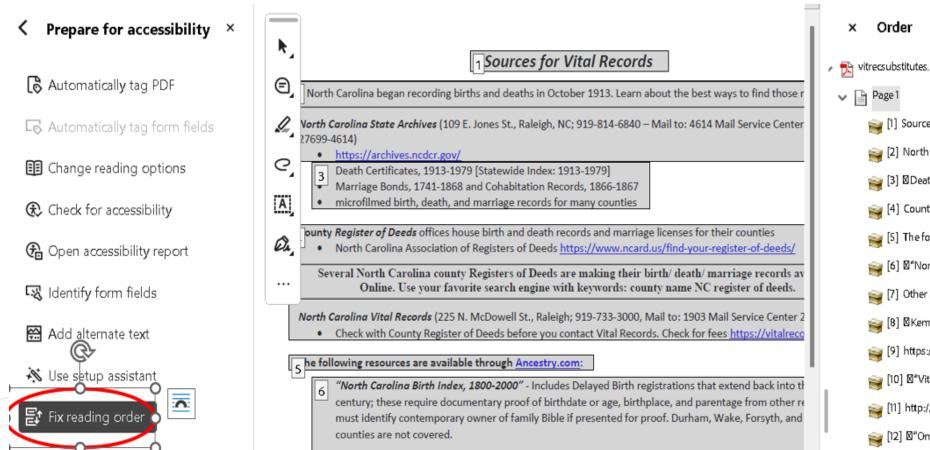
Under Menu > document properties > Description > Initial View

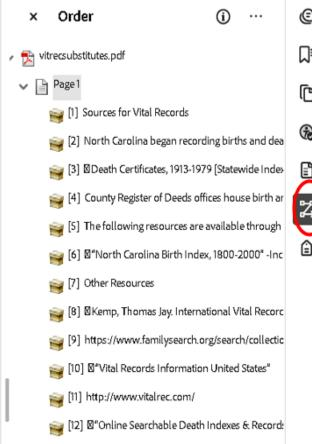




# **Set Reading Order**

"North Caroling, Marriage Records, 1741-2011" - Includes marriage honds 1741-1868, marriage regi





[13] http://www.deathindexes.com



Check with County Register of Deeds before you contact Vital Records. Check for fees <a href="https://vitalrecords">https://vitalrecords</a>

#### The following resources are available through Ancestry.com:

- "North Carolina Birth Index, 1800-2000" Includes Delayed Birth registrations that extend back into the 1 century; these require documentary proof of birthdate or age, birthplace, and parentage from other recomust identify contemporary owner of family Bible if presented for proof. Durham, Wake, Forsyth, and Dacounties are not covered.
- "North Carolina, Marriage Records, 1741-2011" Includes marriage bonds 1741-1868, marriage register marriage licenses, marriage certificates, and cohabitation bonds. Cohabitation bonds were marriages recofrom 1866-1868 for former slaves.
- \*North Carolina Death Collection, 1908-2004" Index to North Carolina deaths: 1908-1967 has Images from icrofilm copies of county death indexes obtained from the North Carolina State Archives and Records Se Index for 1968-1996 from North Carolina Department of Health and Human Services does not include images from North Carolina Department of Health and Human Services does not include images from North Carolina Department of Health and Human Services does not include images from North Carolina Department of Health and Human Services does not include images from North Carolina Department of Health and Human Services does not include images from North Carolina Department of Health and Human Services does not include images from North Carolina Department of Health and Human Services does not include images from North Carolina Department of Health and Human Services does not include images from North Carolina Department of Health and Human Services does not include images from North Carolina Department of Health and Human Services does not include images from North Carolina Department of Health and Human Services does not include images from North Carolina Department of Health and Human Services does not include images from North Carolina Department of Health and Human Services does not include images from North Carolina Department of Health and Human Services does not include images from North Carolina Department of Health and Human Services does not include images from North Carolina Department of Health Andread Department of He
- "North Carolina Death Certificates, 1909-1976" This database is of digitized death certificates for the st North Carolina from 1909-1976. It includes stillborn deaths. Death certificates obtained from microfilm by Carolina State Board of Health, Bureau of Vital Statistics

#### Other Resources

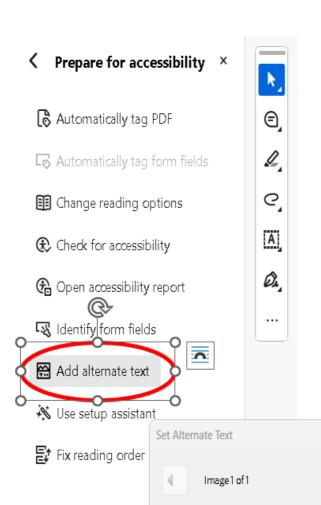
• Kemp, Thomas Jay. *International Vital Records Handbook*. 5<sup>th</sup> ed. (Baltimore: Genealogical Publishing Co.,





> ¶ <P>

EPARTMENT OF NFORMATION ECHNOLOGY



#### Substitutes for Vital Records

The following record types can be substitutes for birth, marriage, and death certific

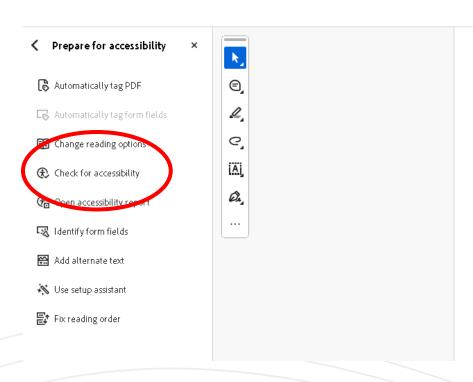


there are specific records within a category that will be listed; in other case, just a simple y

report	- A					
			Substitutes	Births	Marriage	
S		Bik	ole Records	Yes	Yes	Yes
		Bir	th Certificates	Birth registers, Delayed birth certificates	No	No
t		Ce	metery Records	If age or date is listed	If spouse is listed	Age finda
Set Alternate Text  Image 1 of 1		X	sus Records	age range 1790-1840, then ages 1850-current	1850-1940, especially 1900 and 1910	Mor 185(
	<b>•</b>		rch Records	baptism	Yes	Yes
	Decorative figure	_	inty Records	Apprentice, Guardian, Deeds, Military, Tax, Wills	Court minutes, Deeds, Estates, Tax, Wills	Cour
married, headstone to represent birth, marriage			th Cartificates	May dive age	May list shouse	Dead



# **Check for Accessibility**



#### **Getting Started in Family History**

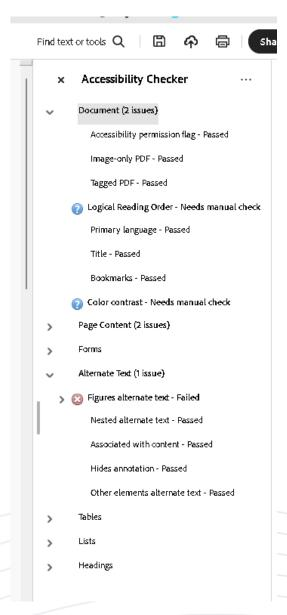
#### Start at home:

- Talk to your oldest living relatives and ask about names of parents, siblings, grandparents, and more.
- Explore or inquire about family Bibles, photo albums, newspaper clippings, and scrapbooks can also yield interesting information.

#### Stay organized:

- Use a pedigree chart, family group sheets and timeline to record facts. (Example on back)
- . Use a research log to keep track of sources reviewed.
- ❖ Always cite the source of information and proof of relationships and dates.
- . Use a software or online program to keep track and print out research.
- View our MOOC for examples and printable charts: https://statelibrary.ncdcr.gov/ghl/genealogy/roots-mooc





#### 2 things always need to be manually checked:

- Reading order
- Color Contrast
- To fix other issues, right click on them in the list and choose "fix" if it's there, or explain to learn more



# **Questions for Erin**



# Thank you

